







## 8.74-ACRE SITE

## Data Center

## 80,000 SF

Certified by Verisite

Economic incentives available at state and local level

# Build-to-Suit

## UP TO 60,000 SF

infrastructure ready

## **WATER & SEWER**

Town of Plainfield

#### GAS

Vectren

## **POWER**

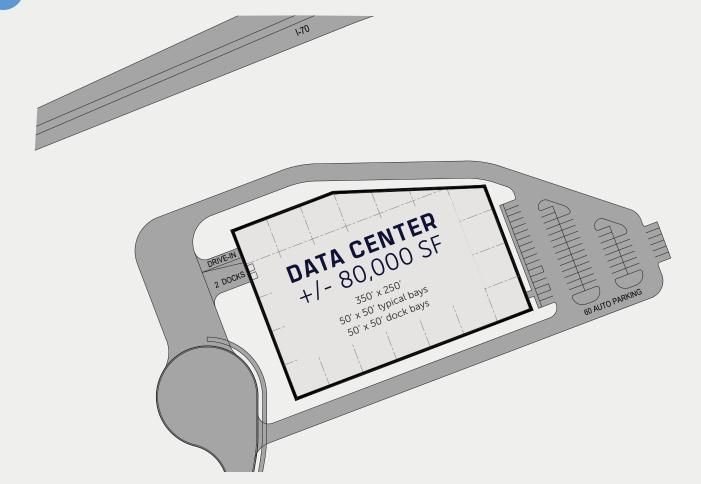
Duke Energy

#### **DATA**

AT&T

## SEEKING LEED® CERTIFICATION





Phase I Environmental

Low natural disaster risk

Long-haul fiber with bandwidth to satisfy data center requirements

Close proximity to major fiber connection point / multiple networks

Zoning I-2 - data center permitted within classification

Monument signage

#### **ECONOMIC INCENTIVES**

Data Center Sales Tax Exemption


Property tax offset

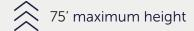
Investment & job creation

Duke Energy flexible rate options

Rider 58 / 5-year reduction up to 30%

80,000 SF







2 docks



1 drive-in door



/ | \ Infrastructure ready



Outside storage permitted

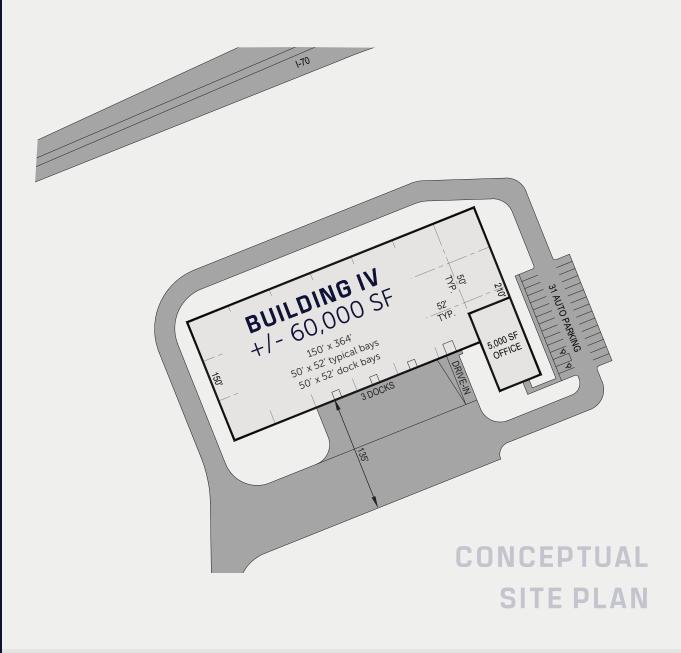


Two dedicated 12.47 kV distribution circuits









# up to 60,000 SF



build-to-suit office area



26' clear height maximum clear height of 75'



30 auto parking



3 docks



1 drive-in door



/ | \ Infrastructure ready

Seeking LEED® Certification

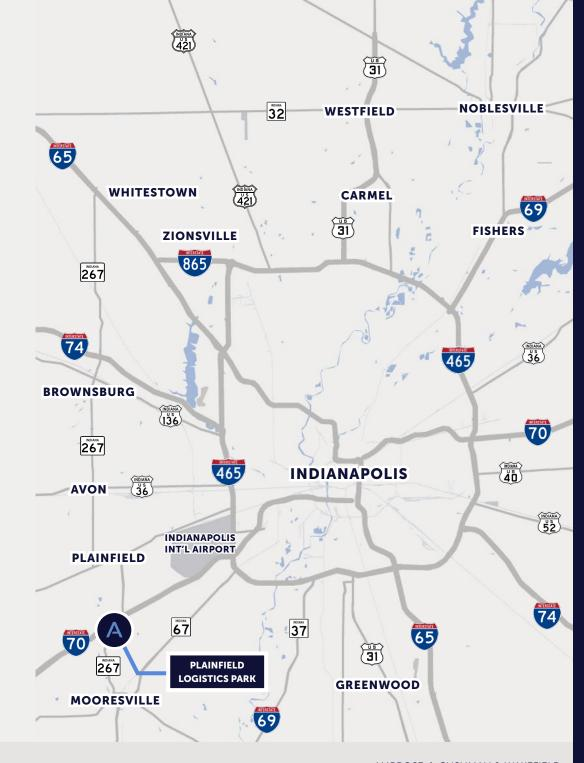


#### **ACCESS & LABOR**

Located in the southwest submarket of Indianapolis, **Plainfield Logistics Park offers immediate access to I-70 and easy access to the I-65 and I-74 corridors**. Also in close proximity is the
Indianapolis International Airport, which features the second largest FedEx hub in the world.

- Located in Plainfield, Indiana, Hendricks County
- 4 interstates through Indianapolis I-65, I-70, I-69 and
   I-74 all easily accessed via I-465
- Immediate access to I-70 via SR 267
- **10-minute drive time** to I-465 beltway and **20-minute drive time** to Indianapolis
- 8-minute drive time to Indianapolis International Airport & world's second largest FedEx Hub
- Ideal configuration for bulk distribution and local and regional distribution
- 167,000 population in Hendricks county with dedicated programs to support a large, highly skilled workforce
- #1 in Midwest and #5 in the nation as Best State for Business

Reach 50% of U.S. population in one-day drive





# Plainfield Logistics Park

PLAINFIELDLOGISTICSPARK.COM

AMBROSEPG.COM/PROPERTIES

## **LUKE WESSEL, SIOR**

Vice Chair, Cushman & Wakefield luke.wessel@cushwake.com | 317.639.0471

## **GRANT LINDLEY, SIOR, CCIM**

Executive Director, Cushman & Wakefield grant.lindley@cushwake.com | 317.639.0446

### STEPHEN LINDLEY

Vice President, Development, Ambrose slindley@ambrosepg.com | 317.414.2112

AMBROSE

